

Students Entering **Grade 9**Course Selection Instructions

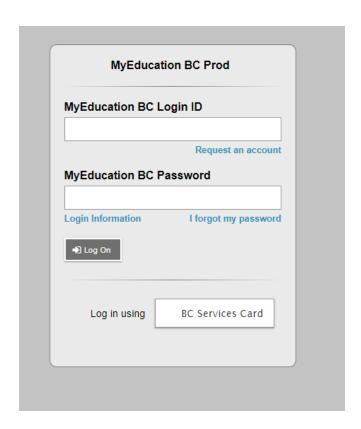
COURSE SELECTION MUST BE COMPLETED BY WEDNESDAY, JANUARY 18, 2023

Portal is open *Friday, January 13 - Wednesday January 18, 2023, at 3 PM*Please return the attached course selection sheet to your *Blk D teacher* by *Thursday, January 19*.

Go to the MyEdBC website: https://myeducation.gov.bc.ca/aspen/logon.do

A Login ID (Student ID number) and password are required.

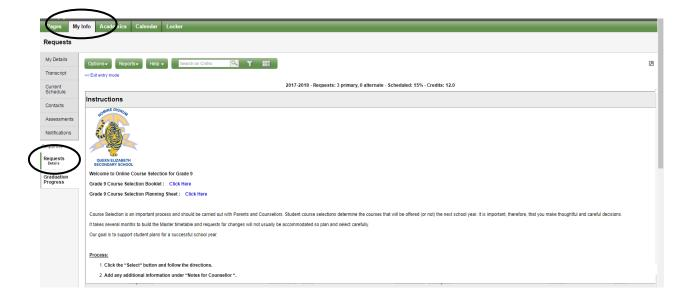
If you forget your MyEdBC Portal Password, you can click the 'I forgot my password' link on the login screen and an email will be sent to you with a new temporary password. If you are still having trouble, you can contact the office.



Online Course Requests

When you log onto your MyEdBC Student Portal you are able to select Course Requests. To enter your course requests, first select the **My Info** top tab and then **Request** side tab. You will also see **Instructions** with some information.

It may be helpful to use the paper course selection sheet and the course selection book. It provides descriptions of all the courses available to you at Queen Elizabeth. You can find it on the Queen Elizabeth School website: https://www.surreyschools.ca/queene.



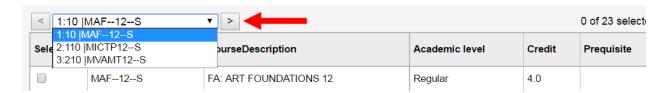
** The screen shots are examples. In the portal, the courses will be applicable to your grade level.**

Primary Requests

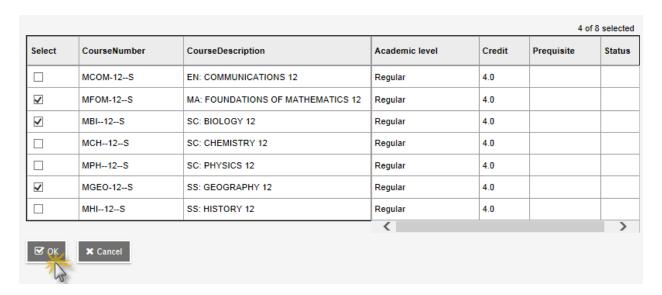
To choose from a list of available courses click the **Select** button.

	Subject area	SchoolCourse > CrsNo	SchoolCourse > Description	Alternate?	Credit
	Academic	MBI12S	SC: BIOLOGY 12	N	4.0
& Select A		MEN12S	EN: ENGLISH 12	N	4.0
3 SHR		MFOM-12S	MA: FOUNDATIONS OF MATHEMATICS 12	N	4.0
Ly.		MGEO-12S	SS: GEOGRAPHY 12	N	4.0
& Select	Elective	MCAFT12-S	CAFETERIA TRAINING 12	N	4.0
		MCJ12S	CARPENTRY & JOINERY 12	N	4.0
		MDNC-12S	FA: DANCE: CHOREOGRAPHY 12	N	4.0
		MFR12S	FRENCH 12	N	4.0

Be sure to read any additional instructions provided. There may be more than one page of requests available from which you can choose. Use the drop-down menu and/or the forward and back arrows to move between pages of requests:



Select course requests by placing a check mark next to the course(s) you are selecting and click OK:

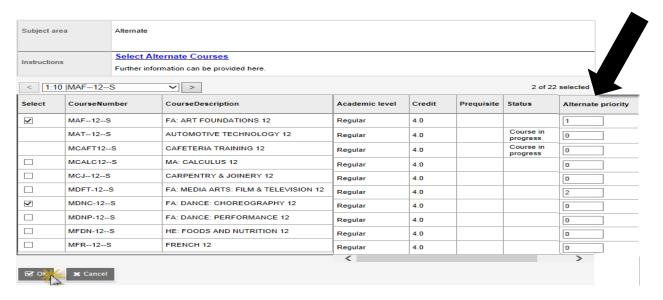


There may be more than one Subject Area from which you may choose. Repeat this process for each Subject Area you need to select requests from.

Alternate Requests

You must choose two Alternate elective courses.

When you click on the *Select* button you will notice an additional column titled <u>Alternate priority</u> which allows you to prioritize your course selections:



Posting

Once you have completed your course selection you must click the **Post** button at the bottom of the entry mode screen. You are able to re-post your course selections as long as the course selection window is open.



Help

If you have questions or are unable to find or select a course that you want to enroll in please email your counsellor.

There will be drop-in sessions available at lunch from January 16-18, 2023 if you need further help.