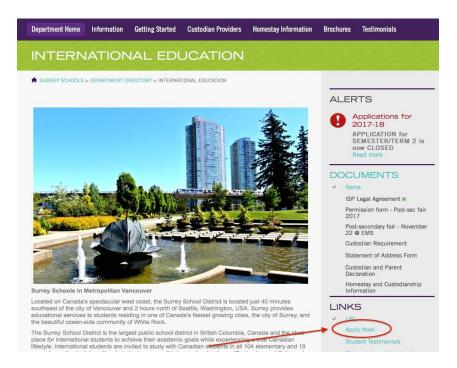


1. How do I access Surrey's online application?

Either go to Surrey's website and click on **Apply Now!** or follow this link: https://mytruenorth.ca/appindex.php?db=surrey



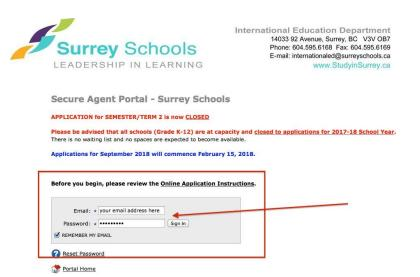
2. If I am a registered agent for Surrey, how do I sign in?

Click on "Agent Portal":

Email: enter your email address

Password: enter the temporary password assigned to you

* If you require your password to be reset, please contact us at internationaled@surreyschools.ca.



3. What if I am not an agent, but a family member or friend submitting the application?

Click on "Parent Portal", then you will need to click on 'Create An Account'.

Note that once you create an account, you must check your email for a message that will provide a **link to verify your account**. Then you must log-in to submit an application.



International Education Department

14033 92 Avenue, Surrey, BC V3V OB7 Phone: 604.595.6168 Fax: 604.595.6169 E-mail: internationaled@surreyschools.ca www.StudyinSurrey.ca

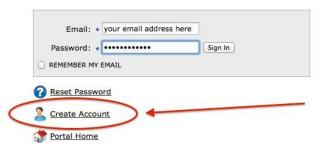
Secure Family Portal - Surrey Schools

APPLICATION for SEMESTER/TERM 2 is now CLOSED

Please be advised that all schools (Grade K-12) are at capacity and closed to applications for 2017-18 School Year. There is no waiting list and no spaces are expected to become available.

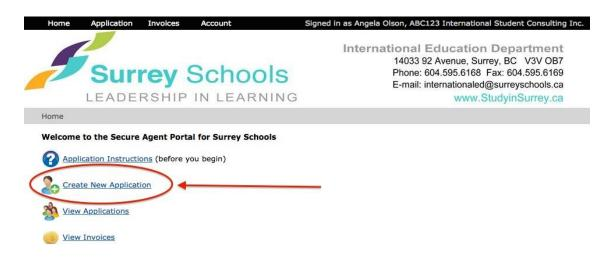
Applications for September 2018 will commence February 15, 2018.

Before you begin, please review the Online Application Instructions.



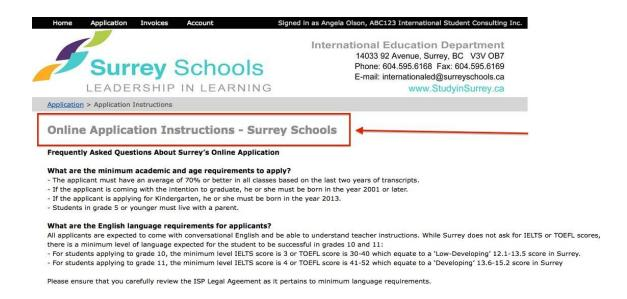
4. How do I submit a new application?

Once you log-in to your account, you will see this screen. To submit a new application, click on 'Create New Application':



5. How can I be better prepared to submit my application?

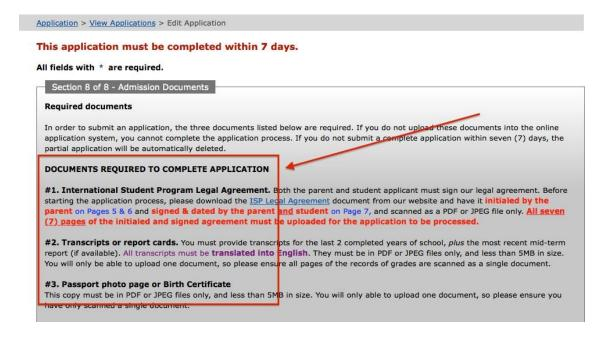
Read our **Online Application Instructions** to better understand Surrey's requirements and procedures: https://mytruenorth.ca/apptips.php?db=surrey



6. What documents are required to submit my application?

- 1. Transcripts: most recent two years of report cards (plus current year if available)
- 2. ISP Legal Agreement: all seven (7) pages of the signed agreement must be uploaded
- 3. Passport: copy of the picture page or copy of birth certificate

You can only upload one single file per item as PDF or JPEG and the files must be less than 5MB.



7. How can I tell the status of my submitted applications?

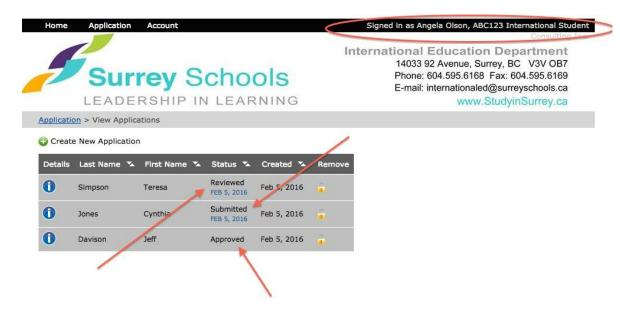
Ensure you are logged in and then you can see what stage of the application process your applications are in.

Submitted = you application has been received by Surrey

Reviewed = the application has been reviewed to ensure it is complete

Approved = your application has been approved and you will be receiving a Confirmation of

Acceptance letter within 5 business days with instructions of what to do next



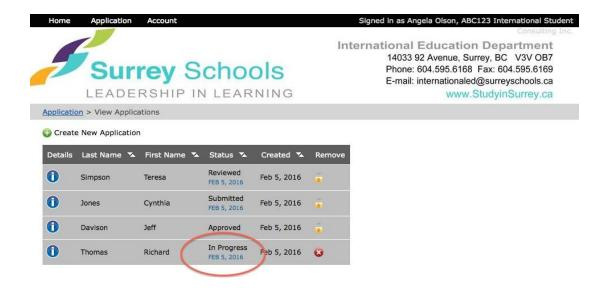
8. What happens if I submit an application prior to 12:00am PST on January 25, 2019?

You will not be able to choose a program start date and the application will not be processed. Please note that Surrey no longer accepts paper applications.

<u>Application</u> > <u>View Applications</u> > Edit Application			
This application must be com	pleted within 7 days.		
All fields with * are required.			
Section 4 of 8 - Start Date and G	rade		
Program Start Date: V - Se	elect -		
Current Grade. x 9	♦ WHAT GRADE ARE YO	DU IN NOW?	
Requested Grade: * 10	♦ WHICH GRADE IS PR	OPER FOR YOU?	
	*		
Is your plan to come to * Yes graduate in Surrey?:	•		
Length of Program: * One	year 13500	PLEASE CHOOSE THE PROGRAM YOU ARE APPLYI	NG FOR:
Years of English Study: * 4 ye	ears or more \$ HOW LONG HAV	YE YOU STUDIED ENGLISH?	

9. Can I start an application and finish later?

Yes! You can stop your application and log back in to complete it at another time, however, note that **once you start an application**, **you only have 7 days to complete** it.



If you have any questions, please do not hesitate to contact us at:



International Education Department 14033 92nd Avenue Surrey, BC V3V 0B7 T: 604.595.6168

E: <u>internationaled@surreyschools.ca</u> Learn more at: <u>www.StudyinSurrey.ca</u>